

CHINGAVANAM - 0481 2439110
CHINGAVANAM - 0481 2430472
tecilchingavanam@yahoo.co.in

Phone : 022-2207 8381 / 82
Fax : 022-22074294
Email : tecilchemicals@yahoo.com

Tecil Chemicals And Hydro Power Ltd.

REGISTERED OFFICE & WORKS
P. O. CHINGAVANAM - 686 531
DIST. KOTTAYAM
(KERALA)



HEAD OFFICE
EMPIRE HOUSE, 3RD FLOOR,
214, DR. D. N. ROAD, FORT,
MUMBAI - 400 001. (INDIA)

Statement showing Shareholding Pattern :


Name of the Company: TECIL CHEMICALS AND HYDRO POWER LTD.			
Scrip Code, Name of the scrip, class of security:			
Quarter ended: 31ST DECEMBER ,2013			
Partly paid-up shares:-	No. of partly paid-up shares	As a % of total no. of partly paid-up shares	As a % of total no. of shares of the company
Held by promoter/promoter group	NOT APPLICABLE		
Held by public			
Total - D			
Outstanding convertible securities:-	No. of outstanding securities	As a % of total no. of outstanding convertible securities	As a % of total no. of shares of the company, assuming full conversion of the convertible securities
Held by promoter/promoter group	NOT APPLICABLE		
Held by public			
Total - E			
Warrants:-	No. of warrants	As a % of total no. of warrants	As a % of total no. of shares of the company, assuming full conversion of warrants
Held by promoter/promoter group	NOT APPLICABLE		
Held by public			
Total - F			
Total paid-up capital of the company, assuming full conversion of warrants and convertible securities (Grand Total (A+B+C)+ D+E+F)	18,963,700		



SHAREHOLDING PATTERN

Name of the Company:	TECIL CHEMICALS & HYDRO POWER LTD.
Script Code:	Quarter ended : 31ST DECEMBER 2013

Cat. Code	Category of Shareholder	No. of Shareholders	Total Nos. of shares	No. of Shares held in dematerialized Form	Total Shareholding as a percentage of total number of Shares		Shares pledged or otherwise encumbered	
					As a percentage (A+B)	As a percentage (A+B+C)	No. of Shares	As a percentage
(A)	Shareholding of Promoter and Promoter Group							
(1)	Indian							
(a)	Individuals/Hindu Undivided Family	12	1855667	-	9.78	9.78	-	-
(b)	Central/State Government	-	-	-	-	-	-	-
(c)	Bodies Corporate	11	5682790	-	29.97	29.97	-	-
(d)	Financial Institutions/ Banks	-	-	-	-	-	-	-
(e)	Any other (Specity) - Other Director	-	-	-	-	-	-	-
	Sub - Total (A)(1)	23	7538457	-	39.75	39.75	-	-
(2)	Foreign	-	-	-	-	-	-	-
(a)	Individuals (Non- Resident Individuals/Foreign Individuals	-	-	-	-	-	-	-
(b)	Bodies Corporate	-	-	-	-	-	-	-
(c)	Institutions	-	-	-	-	-	-	-
(d)	Any other (Specify) Sub - Total (A)(2)	-	-	-	-	-	-	-
	Total Shareholding of Promoter and Promoter Group = (A) (1) + (A) (2)	23	7538457	-	39.75	39.75	-	-
(B)	Public Shareholding							
(1)	Institutions							
(a)	Mutual Funds/UTI	7	382530	-	2.02	2.02	-	-
(b)	Financial Institutions/ Banks	8	1043640	-	5.50	5.50	-	-
(c)	Central Government/ State Government(s)	2	436270	-	2.30	2.30	-	-



(d)	Venture Capital Funds	-	-	-				
(e)	Insurance Companies	2	119760	-	0.63	0.63	-	-
(f)	Foreign Institutional Investors	-	-	-	-	-	-	-
(g)	Foreign Venture Investors	-	-	-	-	-	-	-
(h)	Any other (Specify)	-	-	-	-	-	-	-
	Sub - Total (B)(1)	19	1982200	-	10.45	10.45	-	-
(?)	Non-Institutional							
(a)	Bodies Corporate	86	1223175	-	6.45	6.45	-	-
(b)	Individuals-							
	i. Individuals Shareholders holding nominal share capital upto Rs. 1 Lakh.	21996	6387998	-	33.69	33.69	-	-
	ii. Individual Shareholders holding nominal share capital in excess of Rs.1 Lakh.	15	689630	-	3.64	3.64	-	-
	Sub - Total (b)	22011	7077628	-	37.33	37.33	-	-
(c)	Any other (Specify)							
	i. NRI Individual	597	1109480	-	5.85	5.85	-	-
	ii. Non Domestic Company	6	30950	-	0.16	0.16	-	-
	iii. NRI Repatriation	7	1810	-	0.01	0.01	-	-
	Sub - Total (c)	610	1142240	-	6.02	6.02	-	-
	Sub - Total (B)(2)	22707	9443043	-	49.80	49.80	-	-
	Total Public Shareholding (B) =(B) (1) + (B) (2)	22726	11425243	-	60.25	60.25	-	-
	TOTAL (A) + (B)	22749	18963700	-	100.00	100.00	-	-
(?)	Shares held by Custodians and against which Depository Receipts have been issued	-	-	-	-	-	-	-
	GRAND TOTAL (A) + (B) + (C)	22749	18963700	-	100.00	100.00	-	-



(I) (b) Statement Showing Shareholding of persons belonging to the category "Promoter and Promoter Group"

Sr. No	Name of the Shareholder	Number of Shares	Shares as a percentage of total number of shares {i.e., Grand Total (A) + (B) +(C) indicated in Statement at para (I) (a) above}
As per List A - 1 & A - 2			

(c) Statement Showing Shareholding of persons belonging to the category "Public" and holding more than 1% of the totla number of Shares

Sr. No	Name of the Shareholder	Number of Shares	Shares as a percentage of total number of shares {i.e., Grand Total (A) + (B) +(C) indicated in Statement at para (I) (a) above}
As per List B			

(I) (d) Statement showing details of Locked-in-shares


Sr. No	Name of the Shareholder	Number of locked-in Shares	Locked-in Shares as a percentage of total number of shares {i. e., Grand Total (A) + (B) +(C) indicated in Statement at para (I) (a) above}
NIL			

(II) (a) Statement showing details of Depository Receipts (DRs)

Sr. No	Type of outstandin DR (ADRs, GDRs, SDRs, etc.)	Number of outstanding DRs	Number of shares underlying outstanding DRs	Shares underlying outstanding DRsas a percentage of total number of shares{i. e., Grand Total (A) + (B) +(C) indicated in Statement at para (I) (a) above}
NIL				

(II) (b) Statement showing Holding of Depository Receipt (DRs), where underlying shares are in excess of 1% of the total number of shares.

Sr. No	Name of the DR Holder	Type of outstanding DR (ADRs, GDRs, SDRs, etc.)	Number of shares underlying outstanding DRs	Shares underlying outstanding DRsas a percentage of total number of shares{i. e., Grand Total (A) + (B) +(C) indicated in Statement at para (I) (a) above}
NIL				




Annexure : A - 1

TECIL CHEMICALS & HYDRO POWER LTD.

**Shareholding of "Promoters & Relatives"
As On 31.12.2013**

Sr. No.	L. F. No.	Name of Shareholder	Total Shares held		Shares pledged or otherwise encumbered	
			Number	Percentage	Number	Percentage
1	S00463	SHREENIWAS SOMANI	✓ 26340.00	0.14 ✓	-	-
2	S00467	SHREENIWAS B.SOMANI	✓ 15420.00	0.08 ✓	-	-
		SHANTA SOMANI				
3	S00468	SHREENIWAS SOMANI	✓ 19240.00	0.10 ✓	-	-
4	S00470	SHREENIWAS B SOMANI	✓ 4000.00	0.02 ✓	-	-
5	S00471	SHREENIWAS B.SOMANI	✓ 16650.00	0.09 ✓	-	-
6	S00475	SHREENIWAS B SOMANI	✓ 121970.00	0.64 ✓	-	-
7	S00476	SHREENIWAS SOMANI	✓ 12930.00	0.07 ✓	-	-
8	S00478	SHREENIWAS SOMANI	✓ 1100.00	0.01 ✓	-	-
9	S00903	SHREENIWAS SOMANI	✓ 52000.00	0.27 ✓	-	-
10	S00904	SHREENIWAS SOMANI	✓ 26000.00	0.14 ✓	-	-
		SHANTA SOMANI				
11	S10002	SHREENIWAS SOMANI	✓ 100000.00	0.53 ✓	-	-
		SHANTA SOMANI				
12	S10003	SHREENIWAS SOMANI	✓ 16500.00	0.09 ✓	-	-
13	S05571	SHREENIWAS B. SOMANI	✓ 14000.00	0.07 ✓	-	-
14	S05574	SHREENIWAS SOMANI	✓ 9360.00	0.05 ✓	-	-
15	S00473	SHREEKANT SOMANI	29600.00 *	✓ 0.16	-	-
16	S00905	SHRIKANT SOMANI	42550.00 *	✓ 0.22	-	-
17	S00906	SHRIKANT SOMANI	77000.00 *	✓ 0.41	-	-
		S VENKATACHALAM				
18	S00907	SHRIKANT SOMANI	10027.00 *	✓ 0.05	-	-
19	S05380	SRIKANT SOMANI	10000.00 *	✓ 0.05	-	-
20	S00477	SRIKANT SOMANI	42110.00 *	✓ 0.22	-	-
21	S00481	SHRIKANT SOMANI	500.00 *	0.00	-	-
		VIJAY G KALANTRI				
22	S10004	SHRIKANT SOMANI	68000.00 *	✓ 0.36	-	-
23	S05609	SHRIKANT SOMANI	68750.00 *	✓ 0.36	-	-
24	S00464	SHANTADEVI SOMANI	21430.00 *	0.11 *	-	-
25	S00469	SHANTADEVI SOMANI	7960.00 *	0.04 *	-	-
26	S00901	SHANTA SOMANI	25000.00 *	0.13 *	-	-
27	S10001	SHANTA SOMANI	67000.00 *	0.35 *	-	-
28	A00901	ARADHANA SOMANI	50000.00 *	0.26	-	-
29	A10001	ARADHANA SOMANI	33000.00 *	0.17	-	-
30	A90513	ARADHANA SOMANI	250.00 *	0.00	-	-
31	D00659	DHANJAY SOMANI	100.00	0.00	-	-
32	D00665	DHANANJAY SOMANI	300.00	0.00	-	-
33		SHREENIWAS SOMANI	866580.00	4.57	-	-
		TOTAL	1855667.00	9.78		



TECIL CHEMICALS & HYDRO POWER LTD.**Shareholding of "Bodies Corporate of which Shares held in concert"****As On 31.12.2013**

Sr. No.	L. F. No.	Name of Shareholder	Total Shares held		Shares pledged or otherwise encumbered	
			Number	Percentage	Number	Percentage
1	T00731	CHEMO PHARMA LABORATORIES LTD	1457460	7.69	-	-
2	C00897	CHEMO PHARMA LABORATORIES LTD.	3191650	16.83	-	-
3	C00085	CHEMO PHARMA LABORATORIES LTD.	153920	0.81	-	-
4	M90047	CHEMO-PHARMA LABORATORIES LTD	6350	0.03	-	-
5	C90185	CHEMO-PHARMA LABORATORIES LTD	418750	2.21	-	-
6	M03405	CHEMO PHARMA LABORATORIES LTD.	8800	0.05	-	-
7	C90235	CITRIC INDIA LTD.	395150	2.08	-	-
8	CO1419	CITRIC INDIA LTD.	32010	0.17	-	-
9	M90048	CITRIC INDIA LTD.	5950	0.03	-	-
10	T00671	INDIA ENER-GEN LTD. (TECIL FINANCE LTD.)	12750	0.07	-	-
TOTAL			5682790	29.97	-	-



Annexure : B

TECIL CHEMICALS & HYDRO POWER LTD.

**Shareholding of persons belonging to the Category "Institutions"
holding more than 1% of the total number of Shares.
As On 31.12.2013**

Sr. No.	Name of Shareholder	Nos of Shares	Percentage
1	Canara Bank	900000	4.75
2	Kerala State Industrial Dev. Corp. Ltd.	296270	1.56
3	Administrator of the specified undertaking of the UTI Ltd.	263600	1.39
	TOTAL	1459870	7.70

**Shareholding of persons belonging to the Category "Public"
holding more than 1% of the total number of Shares.
As On 31.12.2013**

Sr. No.	Name of Shareholder	Nos of Shares	Percentage
1	Shree Consultations & Services P. Ltd.	813930	4.29
2	Ishwar Khanna	200200	1.06
	TOTAL	1014130	5.35



Sr. No.	Name(s) of the shareholder(s) and the Persons Acting in Concert (PAC) with them	Number of shares	Shares as a percentage of total number of shares i.e., Grand Total (A)+(B)+(C) indicated in Statement at para	Details of warrants		Details of convertible		Total shares (including underlying shares assuming full conversion of warrants and convertible)
				Number of warrants	As a % total number of warrants of the same class	Number of convertible securities held	% w.r.t total number of convertible securities of the same class	
1			0		NIL		NIL	
2			0		NIL		NIL	
3			0		NIL		NIL	
4			0		NIL		NIL	
5			0		NIL		NIL	
6			0		NIL		NIL	
7			0		NIL		NIL	
8			0		NIL		NIL	
9			0		NIL		NIL	
10			0		NIL		NIL	
TOTAL		0	0	0	NIL	0	NIL	0

FOR TECIL CHEMICALS AND HYDRO POWER LTD.

